Just being smart...

test forward facing

My child rides in the child safety seat for every trip. My child will be in a forward-facing child safety seat

until he/she weighs at least 40 lb (18 kg).



I have checked for any recalls on my child's safety seat. Recall information is available from Transport Canada at 1-800-333-0510 or at www.tc.gc.ca/roadsafety (search for child safety).



Once my child reaches the top height or weight of our forward-facing seat, he/she will move to a booster seat.

If you are unable to answer "YES" to any of the statements, be sure you consult the instruction manual for your child safety seat as well as your vehicle owner's manual.

For more information contact Health Link Alberta:

In Calgary area at **403-943-LINK (5465)** In Edmonton area at **780-408-LINK (5465)** Toll-free in Alberta at **1-866-408-LINK (5465)** OR Alberta Transportation **780-427-8901 Toll-Free in Alberta 310-0000** or visit www.albertaseatbelts.ca/kids

Take the **child safety seat**

forward-facing



a child safety seat properly can reduce the likelihood of your child being injured or killed in a crash by as much as 75%.

test

Infants and children rely on their parents and caregivers to make every ride a safe ride, and you can do it! Inside is a list of questions that will help you install the child seat safely in your vehicle and buckle your child up the right way each time.

Take the "YES" test as you are looking at your child's safety seat in your vehicle. Push, pull and poke the seat until you can check off each item that applies to your child's safety seat.

Alberta Health Services



forward-facing

Getting ready...

I have read the child safety seat instruction booklet for the exact installation instructions.

I have read my vehicle owner's manual on how to install a child safety seat.

My child's safety seat is Canadian-approved and has a CMVSS label.

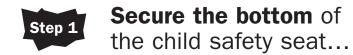
 \Box

My child's weight and height are within the limits for the child safety seat I am using.

My child's safety seat is in the back seat of the vehicle, facing the front.

Securing the child safety seat...

There are <u>two steps</u> to install a forward-facing child safety seat in your vehicle:



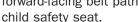
Either...



I have a Universal Anchorage System (UAS) in my vehicle.

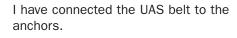
I have checked my Tether vehicle strap owner's Universal manual for the Anchorage UAS anchor (UAS) locations.

UAS anchor locations. The UAS belt is routed through the forward-facing belt path on the



child safety seat

forward-facing





Or...

I am using the seat belt to secure the child safety seat.

I have checked my vehicle owner's manual for how to lock the seat belt for use with a child safety seat.

- **7** The seat belt is routed through the forward-facing belt path on the car seat and buckled up.
- The seat belt is tight because I have put my knee in the child safety seat, pushed down and removed all the slack from the lap portion of the seat belt.
- I have tested the belt to see that it has "locked" in place and will not slip. If the seat belt slips, I have used a locking clip.



Locking Clip



Always use the **tether strap**...

My vehicle came with a tether anchor or I had a tether anchor installed at the vehicle dealer.

Tether anchor Tether hook

7 The tether strap is hooked to the tether anchor in my vehicle according to the instructions and the tether strap is tight.



The child safety seat moves **less than 1 inch (2.5 cm)** in any direction.

Buckling your child in the safety seat...



Connector

The shoulder harness is threaded through the correct slot, according to the instructions.

The chest clip is positioned at the level of my child's armpits.

