

#### Just being smart...

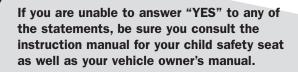
7 My baby rides in the child safety seat for every trip.

The child safety seat's carrying handle is down or in the travel position when the vehicle is moving.

I have checked for any recalls on my child's safety seat. Recall information is available from Transport Canada at 1-800-333-0510 or at www.tc.gc.ca/roadsafety (search for child safety).

My baby will stay in the safer, rear-facing position as long as possible, in a child safety seat appropriate for his weight and height.

My baby will stay rear-facing until she is at least one year of age AND 22 lb (10 kg) AND walking.




For more information contact Health Link Alberta:

In Calgary area at 403-943-LINK (5465)
In Edmonton area at 780-408-LINK (5465)
Toll-free in Alberta at 1-866-408-LINK (5465)
OR Alberta Transportation 780-427-8901
Toll-Free in Alberta 310-0000
or visit www.albertaseatbelts.ca/kids

Alberta Health Services



# Take the child safety seat



# rear-facing



Using a child safety seat properly can reduce the likelihood of your child being injured or killed in a crash by as much as 75%.

Infants rely on their parents and caregivers to make every ride a safe ride, and you can do it! Inside is a list of questions that will help you install the child safety seat safely in your vehicle, and buckle your baby up the right way each time.

Take the "YES" test as you are looking at your baby's safety seat in your vehicle. Push, pull and poke the seat until you can check off each item that applies to your baby's safety seat.

#### rear-facing



#### Getting ready...

I have read the child safety seat instruction booklet for the exact installation instructions.

I have read my vehicle owner's manual on how to install a child safety seat.

I never place my child's safety seat in front of an airbag.

My child's safety seat is Canadian-approved and has a CMVSS label.

My baby's weight and height are within the limits for her/his child safety seat.

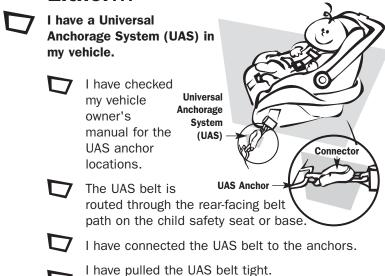
The child safety seat is in the back seat of the vehicle.

The child safety seat is facing the rear of the vehicle.

### **Securing** the child safety seat...

There are two systems that can be used to secure the child safety seat.

#### Either...



The child safety seat moves less than 1 inch

(2.5 cm) in any direction.



Or...

I am using the seat belt to secure the child safety seat.

I have checked my vehicle owner's manual for how to lock the seat belt for use with a child safety seat.

The seat belt is routed through the rear-facing belt path on the child safety seat or base and is buckled up.

The seat belt is tight because I have pushed down on the child safety seat or base and removed all the slack from the lap portion of the seat belt.

I have tested the belt to see that it has "locked" in place and will not slip. If the seat belt slips, I have used a locking clip.

Locking Clip

The child safety seat moves **less than 1 inch (2.5 cm)** in any direction.

## Buckling your baby in the safety seat...

The shoulder harness is threaded through the correct slot according to the child safety seat instructions.

The chest clip is positioned at the level of my child's armpits.

The shoulder harness does not slip off my child's shoulders.

The harness is snug. I can only fit one finger between the harness and my child's collar bone.

The shoulder harness system stays snug when I pull on it.



